

Daily Derivatives & Market Report

CONTENTS

Page No.	Particulars
2	Market Summary
3	Nifty Futures – Derivatives Snap
4	Bank Nifty Futures – Derivatives Snap
5	Activity in Nifty Options
6	What do Nifty Technical suggest
7	Derivative Analysis
8	Disclaimer

Index Trend Analysis

Pivot(Daily)	Close	S2	S1	Pivot	R1	R2	Daily	Weekly	Monthly
Nifty	10831	10623	10727	10783	10886	10942	Neutral	Neutral	Neutral
Sensex	36257	35554	35905	36092	36443	36630	Buy	Neutral	Buy
Nifty Futures	10833	10616	10724	10784	10892	10952	Neutral	Neutral	Neutral
Bank Nifty	27295	26737	27016	27171	27450	27605	Neutral	Neutral	Buy
CNX IT	15499	15192	15346	15430	15583	15667	Buy	Buy	Buy
CNX Midcap	16905	16629	16767	16846	16984	17063	Neutral	Sell	Neutral
CNX Small Cap	6133	6064	6098	6119	6154	6174	Neutral	Sell	Sell



Market Summary

Domestic Indices	Close	Points	% Chg
SENSEX	36256.7	665.4	1.9
NIFTY	10831.0	179.2	1.7
MIDCAP	14560.1	60.6	0.4
SMLCAP	13926.2	110.8	0.8
BSEFMC	11615.9	150.0	1.3
AUTO	18494.6	215.7	1.2
POWER	1880.9	17.4	0.9
REALTY	1774.1	9.4	0.5
BSE IT	15264.1	318.2	2.1
BANKEX	30731.4	513.9	1.7
OILGAS	13612.3	231.1	1.7
METAL	10958.6	143.8	1.3

Currency Futures	Close	Pre. Pts	% Chg
26-Feb-19 EUR-INR	82.02	81.73	0.36
26-Feb-19 USD-INR	71.28	71.34	-0.09
26-Feb-19 GBP-INR	93.65	93.56	0.10
26-Feb-19 JPY-INR	65.74	65.33	0.64

Advance/ Decline	Adv	Dec	Un Ch.
NSE	1023	759	105
BSE	1423	1144	137

FII/DII Capital Mkt*	Buy	Sell	Net
FII	10962	7956	3006
DII	5751	7386	(1634)

*NOTE: - FII AND DII data figure is provisional

Market Commentary

Bulls took charge on Dalal Street on Thursday, as both Sensex and Nifty, ended the trading session with the strong gains of over 1.50% each. The markets made a fabulous start of the day, after SBI Research's latest report indicated that the government is likely to meet the fiscal deficit target this year and pegged fiscal deficit at Rs 6.72 trillion or 3.2% of gross domestic product (GDP) for next fiscal year (2019-20), assuming a moderate nominal GDP growth of 11.7%. It added that the fiscal gap will be met at the budgeted 3.3 percent for FY19. Traders took encouragement with Commerce Minister Suresh Prabhu's statement that the government will release the new ecommerce policy soon which is awaiting approval from the Department of Industrial Policy and Promotion (DIPP). The street also took note of report that Indian companies' foreign borrowing nearly trebled to \$3.81 billion in December 2018 as compared to the same period last year. According to data from the Reserve Bank of India (RBI), of the total borrowing amount in December, \$3.77 billion was mobilized through external commercial borrowings (ECBs) in the overseas markets, while \$37.04 million was through rupee-denominated bonds (RDBs).

The markets extended their gains in the second half of the session to settle near their intraday high points, mirroring positive European markets. Intense buying by the traders ahead of expiry of January futures & options contracts, also contributed to the gaining momentum. The markets participants were seen taking support from a report that the GST officials are working out mechanism to prompt taxmen to initiate profiteering complaints, which could be taken up for further investigation by the Directorate General of Anti-Profiteering.

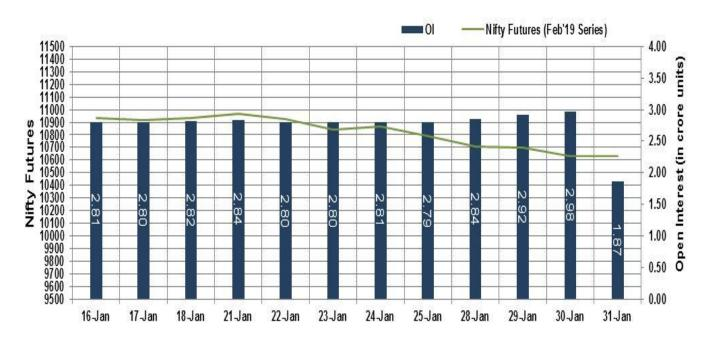
Market Turnover & FII Derivative Data

Market TO	Current	Previous	Net%
BSE CASH	2734	2688	2
NSE CASH	44296	34974	27
NSE FO	1964632	1119139	76

FII Derivatives	Buy	Sell	Net
Ind. Futures	9544	6779	2765
Ind. Options	185160	181723	3437
Stk. Futures	22721	21560	1161
Stk. Options	7899	7117	783



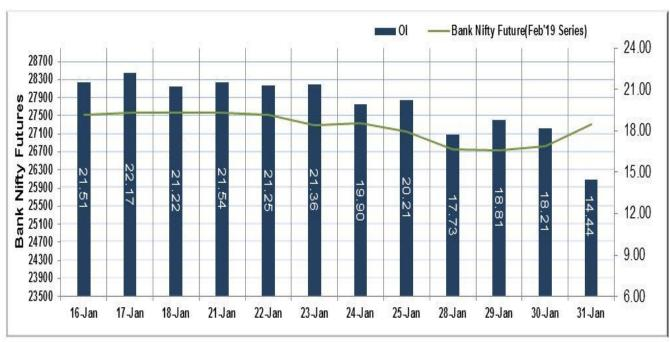
Nifty Futures







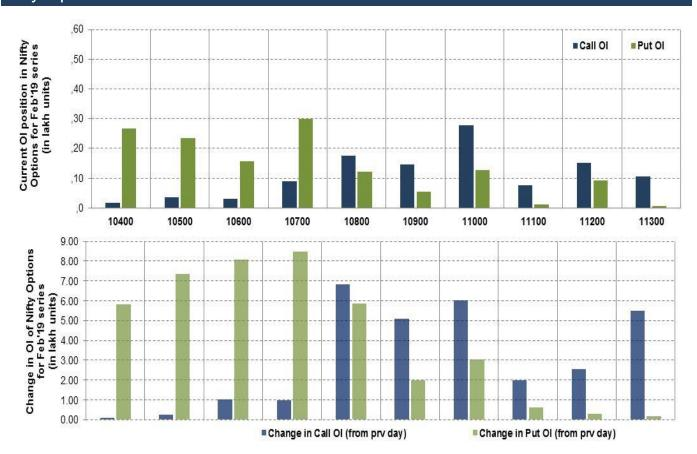
Bank Nifty Futures





Friday, February 01, 2019 4

Nifty Options



Note – Change in OI of Nifty Options refers to change from previous trading day Source-NSE. SIHL Derivatives Research (Institutional Equities)

- → Among Nifty calls 11,000 SP from the Feb month expiry was the most active call with an addition of 0.60 million in open interest.
- → Among Nifty puts, 10,700 SP from the Feb month expiry was the most active put with an addition of 0.84 million open interests.
- \rightarrow The maximum OI outstanding for Calls was at 11,000 SP (2.78mn) and that for Puts was at 10,700 SP (3.00mn)

Friday, February 01, 2019 5



Nifty Technical & Indices Levels



Nifty Cash prices have settled at 10830.95 marginal up by 1.68 percent from the previous close. On the upper side it has resistance of 10900 and 10950 levels, while lower side it has support of 10750 and 10700 levels. Intraday traders should be cautious and take position accordingly.

Friday, February 01, 2019 6



Fresh Longs ↑ Open Interest ↑ Pr					
Script	Prev. OI	Cur. OI	% Chg. OI	LTP	Price % Chg
-	-	-	-	-	-
-	-	-	-	-	-
-	-	-	-	-	-
-	-	-	-	-	-
Short-Covering → Open Interest	Price				
Script	Prev. OI	Cur. OI	% Chg. OI	LTP	Price % Chg
ORIENTBANK	4,466,000	224,000	-94.98	95.70	0.37
GODREJIND	363,000	18,000	-95.04	502.80	1.48
CGPOWER	15900000	732000	-95.4	37.60	0.40
ADANIPOWER	21160000	760000	-96.41	45.40	2.14
Fresh Shorts ↑ Open Interest ↓ P					
Script	Prev. OI	Cur. OI	% Chg. OI	LTP	Price % Chg
-	-	-	-	-	-
-	-	-	-	-	-
-	-	-	-	-	-
-	-	-	-	-	-
Long Unwinding → Open Interest	↓ Price				
Script	Prev. OI	Cur. OI	% Chg. OI	LTP	Price % Chg
STAR	849,200	83,600	-90.16	462.30	-2.96
SOUTHBANK	98,196,780	9,080,634	-90.75	13.10	-0.38
AJANTPHARM	220,500	12,000	-94.56	1024.60	-5.41
TV18BRDCST	26,091,000	1,040,000	-96.01	32.50	-0.61

Disclaimer:

The Information provided by SMS or in newsletter or in any document has been prepared by Shah Investor's Home Ltd (SIHL). The Information provided by SMS or in newsletter does not constitute an offer or solicitation for the purchase or sale of any financial instrument or as an official confirmation of any transaction. The information contained herein is from publicly available data or other sources believed to be reliable, but we do not represent that it is accurate or complete and it should not be relied on as such. SIHL or any of its affiliates/ group companies shall not be in any way responsible for any loss or damage that may arise to any person from any inadvertent error in the information contained in this report or SMS. This Information provided by SMS, reports or in newsletter is provided for assistance only and is not intended to be and must not alone be taken as the basis for an investment decision. The user assumes the entire risk of any use made of this information. Each recipient of this Information provided by SMS, report or in newsletter should make such investigation as it deems necessary to arrive at an independent evaluation of an investment in the securities of companies referred to in this information provided by SMS, report or in newsletter (including the merits and risks involved), and should consult his own advisors to determine the merits and risks of such investment. The investment discussed or views expressed may not be suitable for all investors. This information is strictly confidential and is being furnished to you solely for your information.

The information should not be reproduced or redistributed or passed on directly or indirectly in any form to any other person or published, copied, in whole or in part, for any purpose. The information provided by report or SMS is not directed or intended for distribution to, or use by, any person or entity who is a citizen or resident of or located in any locality, state, country or other jurisdiction, where such distribution, publication, availability or use would be contrary to law, regulation or which would subject SIHL and affiliates/ group companies to any registration or licensing requirements within such jurisdiction. The distribution of this Information provided by SMS or in newsletter in certain jurisdictions may be restricted by law, and persons in whose possession this Information provided by SMS or in newsletter comes, should inform themselves about and observe, any such restrictions. The information given or Information provided by SMS, report or in newsletter is as of the date of the issue date of report or the date on which SMS provided and there can be no assurance that future results or events will be consistent with this information. This information is subject to change without any prior notice. SIHL reserves the right to make modifications and alterations to this statement as may be required from time to time. However, SIHL is under no obligation to update or keep the information current.

Nevertheless, SIHL is committed to providing independent and transparent recommendation to its client and would be happy to provide any information in response to specific client queries. Neither SIHL nor any of its affiliates, group companies, directors, employees, agents or representatives shall be liable for any damages whether direct, indirect, special or consequential including lost revenue or lost profits that may arise from or in connection with the use of the information. Past performance is not necessarily a guide to future performance. The disclosures of interest statements incorporated in the Information provided by SMS, report or in newsletter are provided solely to enhance the transparency and should not be treated as endorsement of the views expressed in the report. The analyst for this report certifies that all of the views expressed in this report accurately reflect his or her personal views about the subject company or companies and its or their securities, and no part of his or her compensation was, is or will be, directly or indirectly related to specific recommendations or views expressed in this report.

About Us:

Shah Investor's Home Ltd (SIHL) is an ISO 9001:2008 Certified financial Services Company established in 1994 at Ahmadabad, Gujarat. Customer satisfaction is guaranteed through our diversified product portfolio, professional management and customer first attitude. SIHL was the first broking house in Gujarat with membership in National Securities Depository Ltd (NSDL) and was the first broking name providing services in NSE F&O in Ahmedabad. Today, SIHL ranks among the top most players in Gujarat in retail stock broking area with 45 branches, 350 franchisee across India and providing service to more than 1.25.000 clients.